





# **Athlete Guide**

Sunday, May 19, 2024 Fort Worth, TX





# Content

Packet Pickup	3
USA Triathlon	5
How To Avoid Penalty	6
Event Schedule	7
Parking Guide	8
Race Day Checklist	9
Body Marking	10
How to Wear Race Numbers	12
Timing Chip Instructions	13
Swim Course	14
Run Course Duathlon	16
8 Commonly Violated USAT Rules	18
Bike Course	19
Your Bike in the Transition Area	20
Run Course	21
Aid Stations	22
Post Race Party	22
General Advice	24
Weather Contingency Plan	25

## **Packet Pickup Guidelines**

Packet pickup procedures are regulated by <u>USA Triathlon</u> and the logistics of race timing and liability. Please plan accordingly. There are no exceptions.

USA TRIATHLON PACKET PICKUP RULES:

USA Triathlon is allowing athletes to pick up race packets for other individuals. The person picking up the packet must have a copy of the athlete's ID and written verification from the athlete that the individual picking up the packet is authorized to do so. Smartphones can also be used to show both a photo of another athlete's ID and a digital copy of their race confirmation.

One person may pick up up to 4 packets at one time to ensure fairness to others standing in line. Should one person be picking up more than the mentioned 4 packets, he or she is welcome to join the packet pickup line again as if they just entered the location.

ALL athletes are required to show photo ID at the time of packet pickup. NO ID, NO RACE, NO EXCEPTIONS. Every single participant, including relay participants, must have a photo ID. A Youth athlete without an ID must be accompanied by a parent/guardian with a photo ID. If an athlete does not bring a photo ID to packet pickup, there are two options: 1 Go home to get it 2 Have someone email/text them a copy of their photo ID.

Wednesday Race Week 12:00pm-2:30pm <u>Playtri Rockwall</u> 4:00pm-6:30pm <u>Playtri Cycling The Colony</u> Thursday Race Week 12:00pm-2:30pm <u>Playtri Las Colinas</u> 4:00pm-6:30pm <u>Playtri Colleyville</u> Friday Race Week 12pm-6:00pm <u>Playtri Dallas</u> - free pre-race clinic at 6pm. Saturday

12:00pm - 5:00pm - race site

NO CHANGES TO REGISTRATION DETAILS WILL BE DONE AT PACKET PICKUP. Request to change registration details must be emailed to <u>Events@Playtri.com</u>.

USAT regulation for Athena and Clydesdale weight class divisions. The qualifying weight for the Athena division is 165 pounds; for the Clydesdale division the weight is 220 pounds.





## **OFFICIAL TRIATHLON STORE**

### We've Got the Best Bikes at the Best Prices! Shop Early This Season

We've got bikes in stock for you and your crew! Shop online 24/7!



# **USA Triathlon**

USA Triathlon is the national governing body for the multisport disciplines of triathlon, duathlon, aquathlon and winter triathlon in the United States. USA Triathlon is a member federation of the U.S. Olympic Committee and the International Triathlon Union. Its headquarters are in Colorado Springs, Colorado.

USA Triathlon's 140,000-strong membership is comprised of athletes of all ages, coaches, officials, parents and fans striving to strengthen multisport. As an athlete, we know your focus is to swim, bike and run to the best of your ability - here are the resources to help you reach your multisport goals.

### **USA Triathlon Competitive Rules**

It is important for all athletes competing in USA Triathlon sanctioned events to have a basic understanding of the USA Triathlon Competitive Rules. USA Triathlon has issued a set of rules to maintain consistency and order from race to race across the country, keeping competition safe and fair.

Learn more about the USA Triathlon Competitive Rules.

### USA Triathlon's membership program

Annual members of USA Triathlon receive information to take their training to the next level, access to great discounts on products and services, and the satisfaction of providing support for programs designed to promote and grow multisport throughout the country.



## **How to Avoid Penalty**

### Headphones:

Headphones, headset, radio, or a personal audio device may not be carried or worn during competition.

### Penalty: Time penalty – WEARING HEADPHONES OR EARBUDS OF ANY KIND = TIME PENALTY.

Participants may carry a phone (such as, mounted on bike handlebars or in an arm band), but may not use communication devices of any type, including but not limited to cell phones, smart watches, and two-way radios, in any distractive manner during the competition. A "distractive manner" includes but is not limited to making or receiving phone calls, sending or receiving text messages, playing music, using social media, taking photographs or using in a one- or two-way radio communication. Using any communication device in this manner during the competition will result in disqualification.

### Helmet

Chin straps <u>must be fastened</u> at all times while in possession of your bike. This means from the time you <u>remove your bike from the rack</u> at the start of the bike leg, <u>until after you have placed</u> your bike on the rack at the finish of the bike leg.

Penalty: Disqualification on the course; Variable time penalty in transition area only.

### **Outside Assistance**

**No assistance other than that offered by race** staff (including volunteers), medical officials and active participants may be used. Triathlons and duathlons are individual tests of fitness. **Penalty:** Time Penalty

### **Transition Area**

All bar ends must be solidly plugged. No participant shall bring ANY glass containers into the transition area. **Penalty**: Disqualification

### **Unsportsmanlike-Like Conduct:**

Verbal or physical abuse of others is not acceptable or tolerated. Participants shall refrain from unsportsmanlike conduct at all times while at the event and during competition, including the use of abusive language; violent acts; intentional misconduct; or any intimidating behavior directed toward, including but not limited to participants, officials, event staff, volunteers and spectators. **Penalty: Disqualification** 

## **Event Schedule**

### **Packet Pickup**

Wednesday Race Week 12:00pm-2:30pm <u>Playtri Rockwall</u> 4:00pm-6:30pm <u>Playtri Cycling The Colony</u>

**Thursday** Race Week 12:00pm-2:30pm <u>Playtri Las Colinas</u> 4:00pm-6:30pm <u>Playtri Colleyville</u>

**Friday** Race Week 12pm-6:00pm <u>Playtri Dallas</u> - free pre-race clinic at 6pm.

Saturday 12:00pm -5:00pm race site

\*\*\*Race day packet pickup will be available for an additional charge of \$20 per athlete. Only exact cash will be accepted. Please be prepared accordingly for this option if you plan to take advantage of it.

.....

### **Race Day Schedule**

5:30am Transition Area opens
5:30-7:00am Timing Chip Pickup Table is open. Bring your bib to receive the correct timing chip
6:45am Parking lot entrance closes - no cars will be allowed to enter after that
6:50am Transition Area closes
7:00am Olympic Triathlon starts
7:30am Sprint Triathlon starts
7:35am Run-Bike-Run starts
9:00am Pizza Party starts
9:30 Sprint Triathlon & Duathlon Awards Tent opens
10:00am Olympic Triathlon Awards Tent opens (Awards will not be mailed)

## **Event Parking**

### VIP parking options for the Playtri Fort Worth Triathlon & Run-Bike-Run

VIP parking spots may be purchased on the event registration page at Playtri.com.

Number of spots available is limited.





### **RACE DAY CHECKLIST**

### SWIM

- •Goggles (3 pair for open water races clear, tinted and mirrored/polarized)
- •Swim cap (mandatory for open water races race will provide one)
- Trisuit or swimsuit
- •Wetsuit and/or Swimskin (open water always bring both if you have them!)
- •Body Glide or similar

### BIKE

•Bicycle - check tire pressure just before the race (bike number adhered to frame or seatpost)

- •Helmet (helmet number on front)
- •Cycling Shoes (if you use them)
- Sunglasses
- •Socks (if you use them)
- •Water Bottle(s)/Nutrition on Bike
- •Extra layers for cold races

#### RUN

- •Running Shoes (recommend speed laces)
- •Race Belt with bib number
- •Nutrition handheld or secured to kit or race belt
- •Socks (if you use them)
- •Visor/hat
- •Sunglasses

### NUTRITION/HYDRATION

- •Pre- and post-race items
- •Water and electrolytes on the bike
- •Gels or other nutrition for bike and run (if needed)

### **OTHER/EXTRA**

- •USAT card + Insurance card + Driver's License
- Sunscreen
- •Small hand towel or transition mat
- Post-race clothes

### For more detailed list please visit playtristore.com/pages/racedaychecklist

Athletes are encouraged to come to the race pre-body marked. For those are unable to get body marked beforehand, self-body marking stations will be available. Please follow these instructions for body marking:





# SHOP PLAYTRISTORE.COM FOR ALL YOUR TRI NEEDS



PLAYTRI HAS THE BEST BIKES AT THE BEST PRICES



## **Race Numbers**

Your packet will include your race number, which you MUST have to race. Please follow the below instructions to make sure you and your equipment are properly marked on race day. Please note that body marking will take place on race day when you check into transition.

Please mark both of your arms and legs before you enter in transition. Have your number ready.



Bike numbers should be folded over either the top tube of your bicycle or around the seat post and fastening securely using the adhesive backing. The number should be visible on both side of the bicycle.



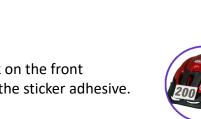


Helmet numbers should be stuck on the front of the participants helmet using the sticker adhesive.





The run or bib number must be worn on the front of your body during the run portion of the event. It can be attached to the athlete's garment with safety pins or worn on a race belt.



## How to wear your timing chip

Pick up your timing chip at the race site on race morning. You will need to show your bib number to receive your timing chip.

You must wear the TRI Tag timing chip around your ankle. Put the Tri Tag on at least 15 minutes before your race. Make sure the Tri Tag Velcro is secure around your ankle.

Please be sure to return the timing chips and Velcro band into provided bibs after finishing your race. Missing timing chips will be subject to a \$49 charge.



## Swim Course - triathlon

7:00am Olympic Triathlon start, 7:30am Sprint Triathlon start.

Swimmers will **line up in corrals accordingly to their estimated swim** time. **Example:** if your estimated swim time is 23 minutes; you will line up in a starting corral marked 20-25 minutes.

Athletes will be provided a swim cap. This cap is required to be worn during the swim portion of the race.

**SPRINT TRIATHLON** 500-meter swim




OLYMPIC TRIATHLON 1500-meter swim



Playtri Craig Ranch Triathlon, Duathlon & 5K SUNDAY, SEPTEMBER 15, 2024

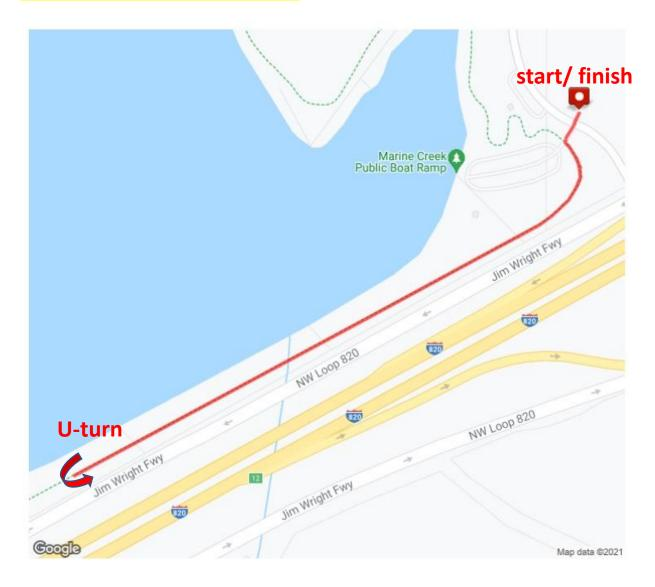
Life Time Fitness McKinney at Craig Ranch7910 Collin McKinney Parkway, McKinney, TX

playtri.com/all-races/playtrimckinneytriathlon



1 Mile

## <mark>Playtri FW Run-Bike-Run</mark> First Run (R/B/R only)





To receive a double finisher medal, you must be registered for the October race (after completing the May race) by midnight of August 10, 2024. Medals must be ordered on August 11, 2024, first thing in the morning and for that reason, athletes who register for the October race after August 10th cannot be guaranteed a double finisher medal.





#### Eight Commonly Violated USAT Rules

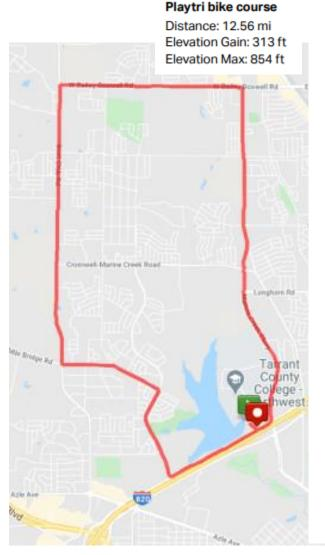
- Helmets and Chinstraps: Helmets must be worn and securely fastened at all times while in possession of your bike. This means from the time you remove your bike from the rack at the start of the bike leg, until after you have placed your bike on the rack at the finish of the bike leg.
- Unauthorized Assistance: No assistance other than that offered by race staff (including volunteers), medical
  officials and active participants may be used. A participant shall not physically assist the forward progress of
  another participant on any part of the course.
- 3. Non-Draft Legal Bike Position Rules: Athletes must ride right and only move left to complete a legal pass and must not block athletes attempting a legal pass. Athletes must not pass on the right. Drafting is not allowed. An athlete should not attempt to complete a pass unless the athlete is highly confident in their ability to complete the pass in the allotted amount of time. Once an athlete enters the draft zone of another cyclist there is only one exit and that is out the front.
- Entire Course: Athletes must complete the race course in its entirety and as prescribed including in segment order.
- 5. Headphones and Communication devices: Participants may carry a phone (such as, mounted on bike handlebars or in an arm band), but may not use communication devices of any type, including but not limited to cell phones, smart watches, and two-way radios, in any distractive manner during the competition. A "distractive manner" includes but is not limited to making or receiving phone calls, sending or receiving text messages, playing music, using social media, taking photographs or using in a one- or two-way radio communication. Using any communication device in this manner during the competition may result in disqualification.
- Glass Containers: Glass containers are prohibited. Bringing a glass container into transition may result in disqualification.
- Race numbers: All athletes are required to wear race numbers at all times during the run. Numbers must be clearly visible at all times. Numbers may not be altered in any way that prevents clear identification.
- Race number Transferring: Do not transfer your number to any other athlete or take a number from an athlete that is not competing. The penalty for doing so is Disqualification and one year suspension from membership in USAT for transferring a number without race director permission.

## **Bike Course**

The bike course is **1 loop 12.5-mile for the SPRINT** TRI and R/B/R races and **2 loops - 25** miles total for the OLYMPIC Race.

Athletes signed up for the OLYMPIC race who complete only 1 loop will be disqualified. Please pay attention to signage and directions as you come back for the second loop or finish.

Be sure to mount and dismount your bike on the visible line, do not ride your bike inside the transition area.



0.12	Head southeast toward Jim Wright Fwy/ NW Loop 820
mi	
0.13 mi	Turn right onto Jim Wright Fwy/ NW Loop 820Destination will be on the right
0.55 mi	Head southwest on Jim Wright Fwy/ NW Loop 820 toward Huffines Blvd
1.20 mi	Slight right onto Huffines Blvd Destination will be on the right
1.20 mi	Head west on Huffines Blvd toward Shadydell Dr
2.27 mi	Head south on Huffines Blvd toward Ten Mile Bridge Rd
2.28 mi	Turn right onto Ten Mile Bridge Rd Destination will be on the right
3.41 mi	Head west on Ten Mile Bridge Rd toward Boat Club Rd
3.42 mi	Turn right onto Boat Club Rd
6.52 mi	Turn right onto W Bailey Boswell Rd Destination will be on the left
6.54 mi	Head east on W Bailey Boswell Rd toward Axis Deer Run Destination will be on the left
8.53 mi	Head east on W Bailey Boswell Rd toward N Old Decatur Rd
8.54 mi	Turn right onto N Old Decatur Rd
10.57 mi	At the traffic circle, take the 3rd exit onto Marine Creek Pkwy
10.82 mi	At the traffic circle, continue straight to stay on Marine Creek $\ensuremath{Pkwy}\xspace$ Destination will be on the right
11.55 mi	Head southeast on Marine Creek Pkwy toward NW College Dr
12.33 mi	Slight right Destination will be on the right
12.34 mi	Head south toward Jim Wright Fwy/ NW Loop 820
12.40 mi	Continue onto Jim Wright Fwy/ NW Loop 820Destination will be on the right
12.54 mi	Destination

# SHIMANO

## **Bikes & Transition Area**

You must be body marked prior to entering transition area.

### When can I bring my bike to the transition?

When the Transition Area opens, you may rack your bike and place other race gear:



### Only participants and event staff are allowed in the transition area.

Please advise your family and friends that they will need to remain outside of the transition area.

This protocol exists to protect everyone's bicycle, other gear and ensure a fair and safe environment.

### When can I check my bike out of transition?

Transition opens for bike checkout when the final athlete has entered transition from the bike course and then left transition for the run course. You may not remove your bike before this time. Transition Coordinators will monitor the situation.

This protocol exists to ensure a fair and safe transition for all athletes and your cooperation is appreciated.

## **Run Course**

#### fw tri run

Distance: 3.10 mi Elevation Gain: 67 ft Elevation Max: 728 ft

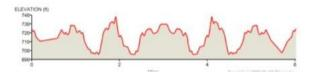
#### Notes



**fw tri 10k** Distance: 6.02 mi Elevation Gain: 170 ft Elevation Max: 738 ft

Notes





## **Aid Stations**

Athletes are encouraged to bring their own nutrition as aid stations will be self-served and minimally staffed.

Please plan on grabbing water off the table yourself as opposed to the cups being handed out.



## **Post Race Party**

### Finally – post race party is back!

While we ask you to keep your distance from fellow participants and wear face coverings when social distancing is not possible, we are happy to invite you to a pizza party after the race!

Be courteous. Have a good time and allow others to do the same.



### **OWN YOUR OWN TRIATHLON STORE!**

Through steady franchise expansion and the acquisition of Endurance House Stores, Playtri has created the largest chain of multisport focused retails stores in the United States with 14 locations in 6 states. Learn how you can OWN YOUR PASSION by becoming a PLAYTRI franchisee. Please read the details below and reach out if you have any questions: <u>Request Additional Information</u>





"PLAYTRI Franchising LLC plans to actively expand; with the goal of operating in all 50 U.S. States; training and equipping athletes to reach their fitness goals in the most wellrounded athletic endeavor ever conceived. To get there, we are looking to add capable business operators as Franchisees, with a passion for fitness to become the faces of Playtri in their communities".

Stephan C. Brown, CEO

## **General Advice**

Triathlons can be tough, but they should also be fun. The best way for that to happen is for you, the athlete, to be prepared! Along with the training that leads up to an event of this nature, there are some general tips for race day that can make your experience more enjoyable.

- 1. Have everything needed for race day ready the night before use the checklist provided in this guide to make sure you have everything. To make transportation into transition easy, place everything needed into one bag. Make sure you affix the bike and helmet numbers before entering transition. You will not be allowed to race without these.
- 2. The earlier you show up, the better. The last thing you want to be is worrying about whether you're going to make it in time. Make you sure have time to find parking, self-body mark or be body marked, set up your transition, get your timing chip, use the restroom, warm up, etc.
- 3. Mentally prepare yourself. Use techniques like positive self-talk and visualization to remind yourself of the positive experience that you are going to have. Remember that we will do all we can to support you. Medical staff will be on site, as well as volunteers and safety officials throughout the course. Remember the preparation that you have done for this event and be confident in your abilities as an athlete.
- 4. Last, remember to have fun! This event should be a positive experience for you and everyone else. A positive attitude will go a long way!

## **Weather Contingency Plan**

In the event of inclement weather, the start time of this event may be delayed by up to 1 hour. Past this time, the even course may be shortened or altered to protect the participants.

If conditions turn unsafe, the event may be cancelled. Event changes and cancellations are at the discretion of the Race Director.

We always strive to produce a full and safe multi sport event, but sometimes the weather conditions can affect those plans.

Considerable amount of work, time and money goes into planning a multisport event and we do so with the best intentions. Unfortunately, no one can control the weather and race directors are not the exceptions.

Our goal is to always produce a full event as scheduled and only modify these plans due to safety concerns some of which can be caused by weather conditions. Thank you for your understanding of these policies and we appreciate your participation.



Shop for your multisport needs 24/7 at PLAYTRISTORE.COM





## **Coaching for Triathletes / Swimmers / Cyclists / Runners**



- Scan the QR Code
- Schedule a free consult
- Start working towards your goals!



# Or visit us at playtristore.com/coaching